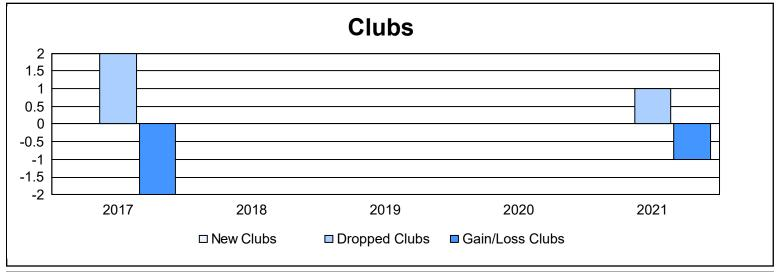
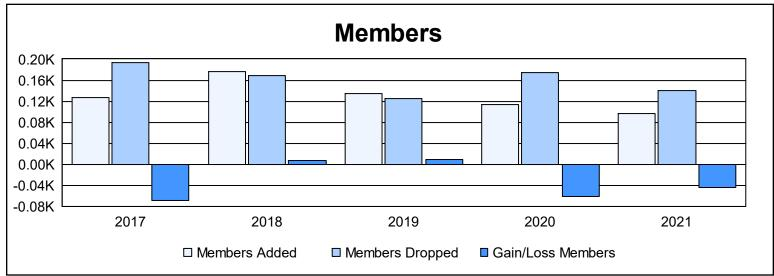
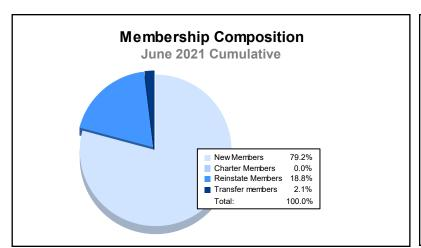
District 25 A

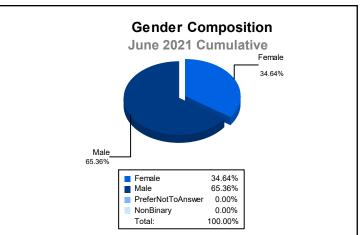
As of June 2021 Cumulative

Year	New Clubs	Dropped Clubs	Gain/ Loss Clubs	New Members	Charter Members	Reinstate Members	Transfer Members	Total Member Added	Total Members Dropped	Gain/ Loss Members
2016-2017	0	2	-2	115	0	9	2	126	194	-68
2017-2018	0	0	0	152	2	13	10	177	169	8
2018-2019	0	0	0	115	0	10	9	134	125	9
2019-2020	0	0	0	101	0	9	3	113	175	-62
2020-2021	0	1	-1	76	0	18	2	96	141	-45
Average	0	1	-1	112	0	12	5	129	161	-32









MBR0065 Page 2 of 2 5/10/2022 2:54:22AM